





# Moody Early Childhood



# Center

First Quarterly Board Report November 20, 2019





#### Enrollment: Infant/Toddler

Ages	Ratios MECC/State	Enrollment		
6 weeks - 5 months	1:4/1:4	7		
6 months - 11 months	1:4/1:4	8		
12 months - 17 months	1:4/1:5	7		
12 months - 17 months	1:4/1:5	8		
18 months - 23 months	1:5/1:9	10		
18 months - 23 months	1:5/1:9	9		
24 months - 30 months	1:6/1:11	11		
30 months - 36 months	1:7/1:11	14		
30 months - 36 months	1:7/1:11	14		
Total				
	6 weeks - 5 months 6 months - 11 months 12 months - 17 months 12 months - 17 months 18 months - 23 months 18 months - 23 months 24 months - 30 months 30 months - 36 months 30 months - 36 months	AgesMECC/State6 weeks - 5 months1:4/1:46 months - 11 months1:4/1:412 months - 17 months1:4/1:512 months - 17 months1:4/1:518 months - 23 months1:5/1:918 months - 23 months1:5/1:924 months - 30 months1:6/1:1130 months - 36 months1:7/1:1130 months - 36 months1:7/1:11		

# Enrollment: PreKindergarten

Class	Age	Ratio MECC/State	Enrollment
Hippos	PK3	1:8/1:15	12
Cheetahs	PK3	1:8/1:15	12
Gorillas	PK3	1:8/1:15	11
Tigers	PK3	1:8/1:15	15
Lions	PK3	1:8/1:15	14
Koalas	PK3	1:8/1:15	13
Elephants	PK3	1:8/1:15	12
Pandas	PK3	1:8/1:15	12
Zebras	PK3	1:8/1:15	12
Monkeys	PK4	1:9/1:18	10
Toucans	PK4	1:9/1:18	5
	Total		128



### Enrollment: After School Program

Campus	Enrollment
MECC	23
Other Schools	4
Total	27





# Dedicated and Engaged Staff



Program	HS/GED	CDA/Cert	Associates	Bachelors	Advanced
Infant/Toddler	20	3	5	3	1
PK	4	3	2	8	2
Admin/Office	3	0	2	2	5
Total	27	6	9	13	8







# Performance Objective #1

#### **Student Academic Performance**





#### Curriculum/Assessment

Infant, Toddler, Three Year
Old Early Learning Guidelines
(Frog Street)

PK Guidelines (Frog Street)







INFANT & TODDLER

Developmental Checklists PK3 CIRCLE PK4
CIRCLE

KINDERGARTEN

Kindergarten Readiness

# IT Developmental Checklist

Age	6 wks-5 months	6-12 months	12-18 months	18-23 months	24-30 months	30-36 months
	Oct	Oct	Oct	Oct	Oct	Oct
Health & Motor	60	67	58	100	71	75
Lang & Literacy	20	100	16	80	71	38
Social Emotional	20	100	63	80	100	63
Cognitive	60	100	58	100	100	100
Overall	60	100	47	90	86	25

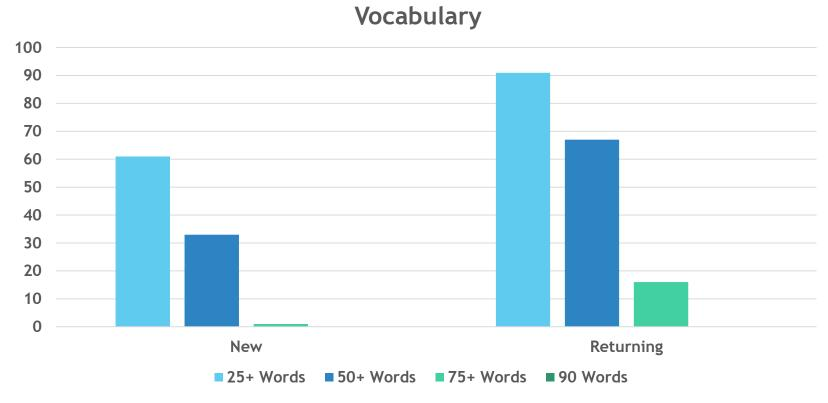


### PK3 Report Card

Skill Assessed	1st Assessment (10/2019)	New Students	Returning Students
Capital Letter Identification	25%	21%	48%
Lower Case Letter Identification	12%	0%	24%
Number Identification	20%	13%	33%
Rote Counting	14%	12%	33%
Colors	11%	4%	36%
Shapes	46%	42%	86%

### PK3 Report Card



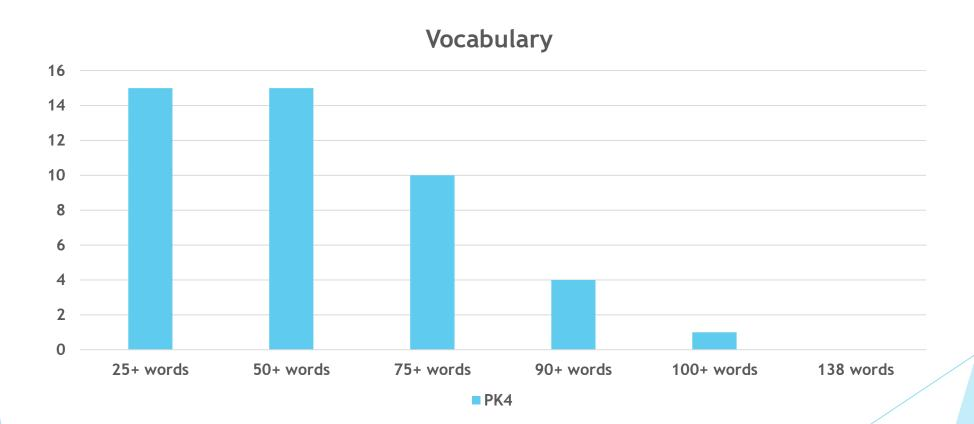


# PK4 Report Card

Skill Assessed	1st Assessment (10/2019)
Capital Letter Identification	28%
Lower Case Letter Identification	14%
Number Identification	28%
Rote Counting	42%
Colors	57%
Shapes	78%



## PK4 Report Card



### PK3 Student Outcome Goals (75%)

**Increase Vocabulary** - By the end of the 2019-2020 school year, 75% of our students will be able to identify vocabulary introduced in the Frog Street curriculum (90 vocabulary cards)

**22% Oct** 

**Alphabet Knowledge** - By the end of the 2019-2020 school year, 75% of our students will recognize at least 10 letters especially those in their own name. **22% Oct** 

**Number Recognition** - By the end of the 2019-2020 school year, 75% of our students will recognize the numerals 1-5.

**26% Oct** 



## Performance Measure #2

Financial Performance

### PK4 Student Outcome Goals (75%)

**Increase Vocabulary** - By the end of the 2019-2020 school year, 75% of our students will be able to identify vocabulary introduced in the Frog Street curriculum (138 vocabulary cards)


43% Oct

Alphabet Knowledge - By the end of the 2019-2020 school year, 75% of our students will recognize at least 20 letters especially those in their own name. 17% Oct

**Number Recognition** - By the end of the 2019-2020 school year, 75% of our students will recognize the numerals 0-9.

26% Oct


### Financial Reporting



Financial Report Submitted within 180 days - Began 10/15/2019.



Unqualified opinion



Free of Instances of Material Weaknesses in Internal Controls

To be completed and presented at February Board Meeting

#### Performance Measure #3

#### Parent and Community Engagement

#### Goal Progress Measure #1

- Parent and Community Meetings
  - Professional Advisory Mtg (Sept & Dec)
  - Community Advisory (Nov & Apr)
  - Parent Advisory Mtg (Oct & Mar)
  - Area Childcare Providers (Sept & Nov)
  - Program & Early Childhood Research (Dec)
  - Family Engagement Nights (Weekly events)
    - Academic Areas
    - Parenting-Triple P, Parent Café, Incredible Years
    - Social Emotional
    - Resources

#### Goal Progress Measure #2

- Parent Communication of Student Assessment Performance
  - Daily Folders
  - Parent Conferences
    - Phone Calls
    - Pre-Scheduled dates
    - Texts, Emails, and Calls as needed
  - Developmental Checklists Monthly
  - Report Card 9 wks









### Community Partners







**United Way of Galveston** 

- Galveston ISD
- United Way
- Teen Health
  - Pediatric Clinic OPEN!
- Ball High School
  - BESST
- UTMB
  - OT, PT, Pediatric Psychiatry
    - Motor/Sensory Lab OPEN!
- SMART Family Literacy
- Area Childcare Directors
- Galveston Diaper Bank





- Urban Strategies
- Boys and Girls Club
- WorkSource Solutions
- Galveston Urban Ministries
- Family Service Center
- BBVA
- Gulf Breeze
- Galveston Food Bank
- St. Vincent's House
- Ironman
- > 3919 Enterprises











houston**food**bank







John Prochaska, MECC Board Secretary Karin Miller, Executive Director Antonio Ford, Deputy Executive Director